April By the Numbers Monthly Key Economic Indicators



THE POEM, a 20-foot-tall installation featuring cascading greenery and poetry, on display in Duffy Square. 80.5%

of storefront businesses open in Times Square



Ķ

286,032 Average Daily Visitors to Times Square

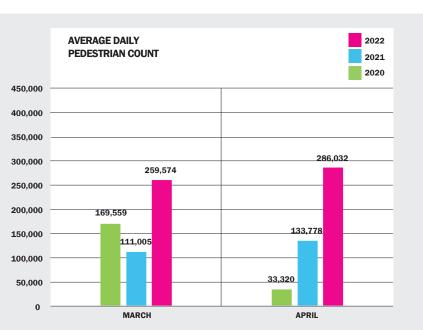


63,657 Total SF Leased in Times Square

Average Daily Visitors Pedestrian Count

This month, Times Square pedestrian traffic averaged **286,032** people per day, up **113.8%** from April 2021. Pedestrian counts continue to rise towards pre-pandemic levels as the weather warms.

Pedestrian counts exceeded 300,000 daily visitors on eleven days this month. The monthly peak was seen on April 23rd at 338,826 daily visitors.



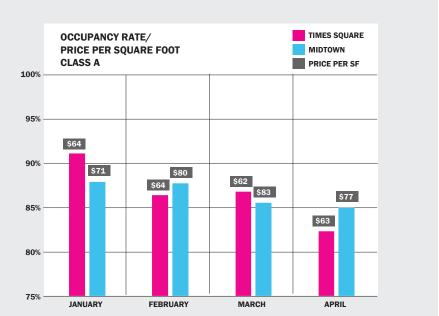
Source: Springboard

Commercial Real Estate

In April, Times Square Class A occupancy decreased 4.5% from March to **82.3%**, while Midtown stayed effectively stagnant at **85%**.

Times Square's net effective rent slightly increased to **\$63.21** per square foot in April.

Leasing activity in April saw 4 leases recorded across **63,657 SF**. One new lease signed by a financial services firm accounted for over half of the square footage signed this month. Of the 4 leases signed, 3 leases were new and 1 was a sublease.

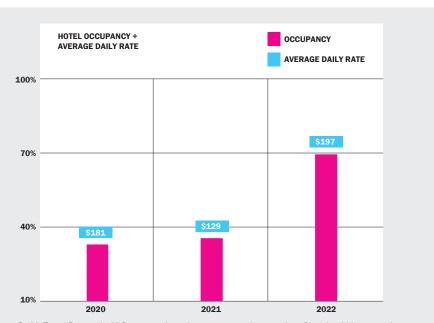


Source: CoStar, CompStak. Times Square figures include properties within the BID boundaries. Midtown figures are based on CoStar Submarkets. Beginning in Dec. 2016, the Alliance changed our methodology for reporting commercial rents to be a six-month moving average of net effective rent.

Hotels Rates & Occupancy

Hotel occupancy increased significantly in March, rising 17% from February to **69.5%**. The average daily rate rose by \$25 to **\$197** as well. These figures indicate a solid recovery; in March of 2021 Times Square occupancy was 35.4% and the average daily rate was \$128.

Midtown and Manhattan had similar occupancy rates of 69.4.% and 66%, and exceeded Times Square's average daily rate at \$219 and \$244, respectively.



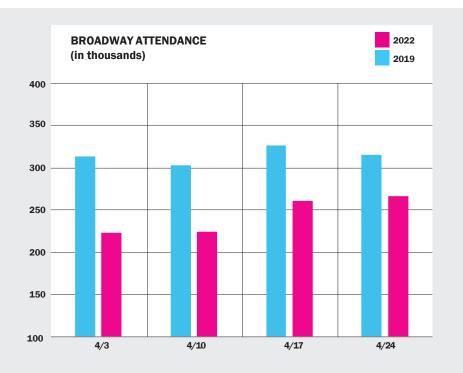
Source: Smith Travel Research. All figures are based on representative samples of hotels within respective boundaries. Please note that hotel figures are based on the month prior to the reporting month.

Broadway Attendance & Gross Sales

In April, Broadway attendance and sales averaged **235,934** visitors and **\$30.6 million** per week, respectively. Over the course of the month, total sales increased by 18.7% and attendance increased by 19.5%.

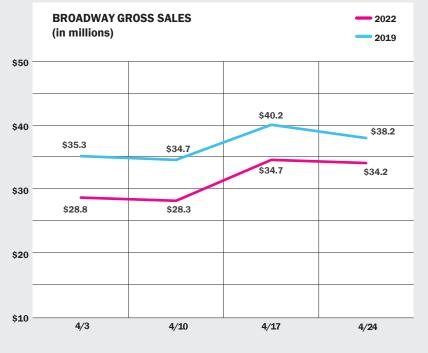
These figures indicate a solid Broadway recovery; gross ticket sales from the last week of April were only 10% below ticket sales from the same week in April 2019.

16 shows opened on Broadway this month, including *Funny Girl, Mr. Saturday Night,* and *The Little Prince.*



Source: The Broadway League. Please note that due to the pandemic, Broadway figures for 2021 and 2020 are unavailable.





Source: The Broadway League. Please note that due to the pandemic, Broadway figures for 2021 and 2020 are unavailable.

Tim Dolan of Times Square's *Broadway Up Close* leading a Historical Tour of the Theatre District.

Retail Update Opened & Coming Soon

			OPENINGS
W 53rd St			COMING SOON
P.F. Chang's To-Go 🍟	Irving Farm		
W 52rd St			
			Food + Beverage
W 51st St			
		Urban Hawkers Market	
W 50th St			Hotels
	Din Tai Fung 🕌	NYY Steak	(*) Other
W 49th St			
		Lagos RT60 Rooftop Bar & Lounge Sessions Restaurant & Bar Hard Rock Hotel	In April, 13 new
W 48th St			businesses
			opened in Times
			Square, including
W 47th St			Hard Rock Ho-
International Wing Factory	Spritz		tel at 159 W 48th
Lady Blue Heno Heno			
W 46th St			St. The hotel's arrival
	ttanesca Revel and Rye	McCarthy's Irish Pub	brought the opening
Osteria Playnouse 46		Museum of Broadway	of several new restau-
Sicily W 45th St		Museum of Broadway	rants and bars within
			it as well.
		Old Navy	
W 44th St	Running Subway Product	ons 📴 Popeyes	In coming months, we
w 44th St		Jolibee	look forward to the
Mazzy Exotics		Mermaid Inn 🍟	anticipated opening of
W 43rd St	Brooklyn Deli		19 new businesses.
	Five Below		
W 42nd St			
		Pink Taco Planet Hollywood	
W 41st St		durat ve	
		7th Ave Broadway 6th Ave	
W 40th St			